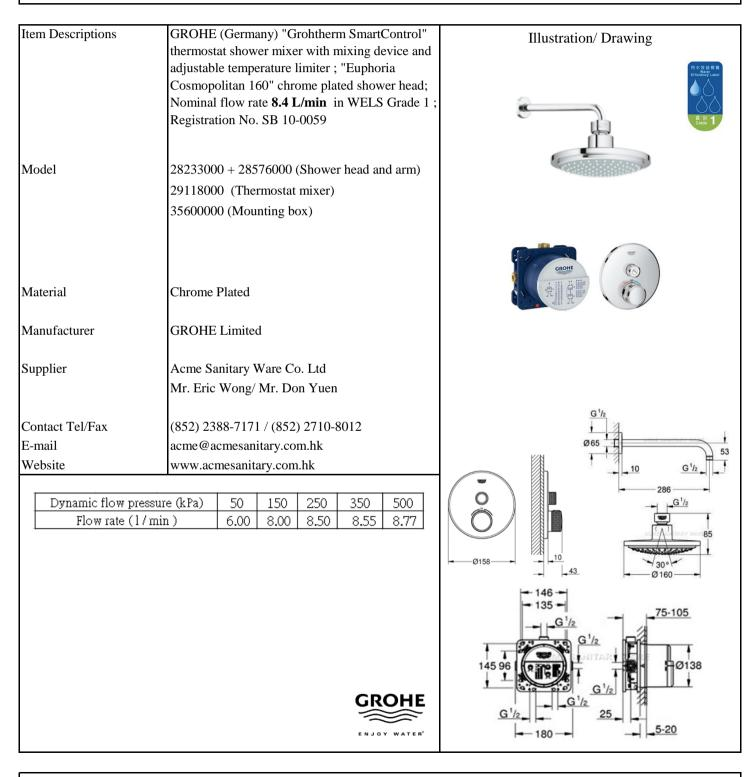


Acme Sanitary Ware Co. Ltd. 1/F, Acme Building, 22-28 Nanking Street, Kowloon, Hong Kong Tel: 2388 7171 Fax: 2710 8012 Email: acme@acmesanitary.com.hk Since 1949 Website: www.acmesanitary.com.hk

GROHE WORK PROFESSIONAL

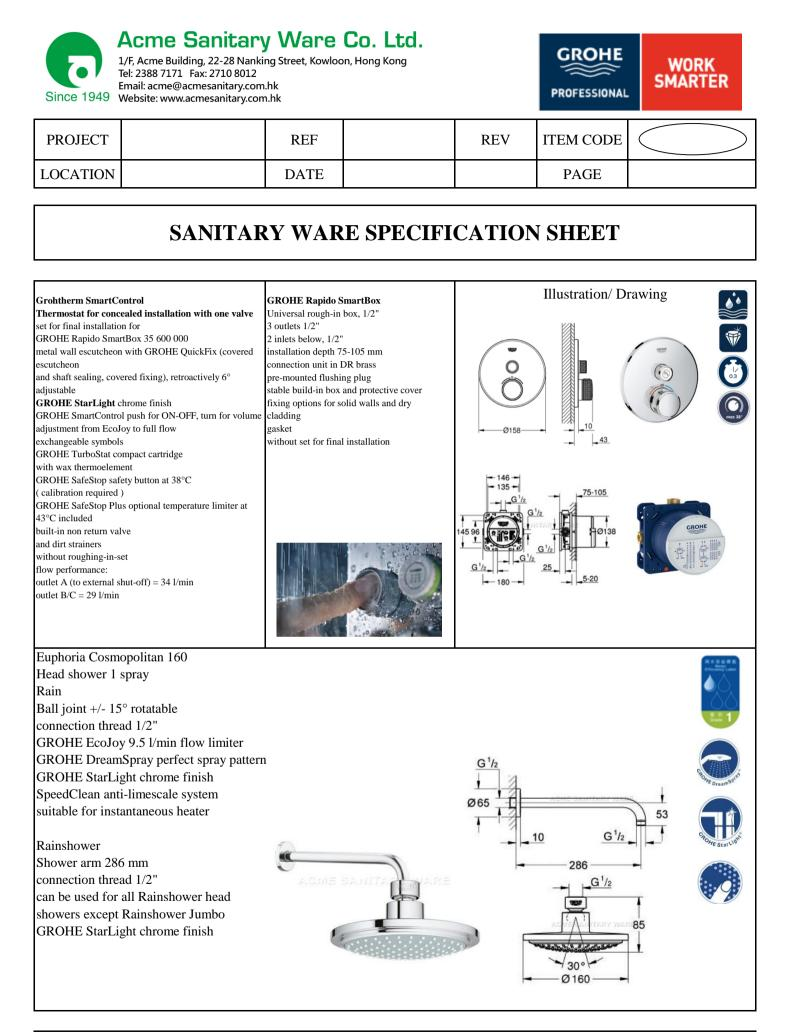
PROJECT	REF	REV	ITEM CODE	
LOCATION	DATE		PAGE	

SANITARY WARE SPECIFICATION SHEET



Note:


* All information of the above is for the reference only. No prior notice is made if any changes.

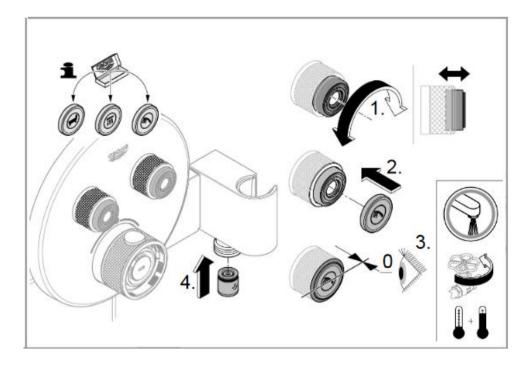



Note:

* All information of the above is for the reference only. No prior notice is made if any changes.

3 Key advantageous comparisons with another brand









	總部 Headquarters			
	香港灣仔告士打道七號人境事務大樓 48 樓			
**	WE SAMURATION Tower, 7 Gloucester Road, W	/an Chai, Hong	Kor	g
≵ <i>Qu</i>	3321/18 Pt.1 T/J(239)	電話 <i>Tel.</i>	:	
來函 Your rej	* 011 02	侍真 Fax.		2

: 2824 0578

6 September 2018

Approval of "GROHE" Thermostatic Mixing Valves (General Acceptance No. C20180590)

Your letter ref. WRC/1649 dated 21 February 2018 and subsequent submission received by this department on 2 August 2018 refer.

Having considered the test report ref. J21968-1r2 issued on 26 July 2018 by Nutek Systems (HK) Ltd., this Authority accepts that the fittings described below comply with, and their use when correctly installed does not contravene, the Waterworks Ordinance and Regulations.

Name of Manufacturer: Grohe AG

Country of Origin: Germany

Brand:

Details of Fitting:

1/2" Concealed thermostatic mixing valve

Model:

35600000 + 29118000 35600000 + 29150LS0 35600000 + 29123000 35600000 + 29153LS0

Grohe

GROHE

Body Markings:



Expiry Date: 23 October 2022

This Authority hereby permits the use of the above fittings in fresh water plumbing systems subject to full adherence to Waterworks installation requirements. In particular, you are required to draw your customers' attention to the following requirement-

> "The cold water supply to the fittings shall be drawn from the same source that supplies the hot water apparatus so as to provide a balanced pressure and to obviate the risk of scalding in the event of a restriction or failure in the water supply." AND

> "The shower head or handspray should not be placed in submerged conditions and should be securely fixed to the original position after use."

A condition of this acceptance is that the fittings to be installed shall be replicas of the samples as certified by the testing agent mentioned above and without modifications. This acceptance may be withdrawn at any time if the standard of the fittings installed fails to meet that of the approved samples or if the fittings are found to be unsuitable for use in fresh water plumbing systems.

This acceptance is only applicable to the main body of the fittings, unless other specified.

For the use of the fittings in any project, the General Acceptance Number of this letter must be quoted as a means of identification of acceptance of the fittings by this Authority.

Should you have any enquiries, please contact our Engineer Mr. Terry KUNG at tel. no. 3583 4086.

Yours faithfully,

(CHAN Chung-kun) for Director of Water Supplies

Encl.

c.c. WSD 3321/1/82] - without catalogue ME/MC] - with soft copy only

General Acceptance No. C20180590



自願參與用水效益標籤計劃 - 沐浴花灑 Voluntary Water Efficiency Labelling Scheme - Showers for Bathing





茲證明 This is to certify that

將下列花灑在本計劃內註冊: has registered the following shower under this scheme:

牌 子	/ Brand	:	GROHE
型號	/ Model	:	28233 000
原產地	/ Country or Region Origin	:	Germany

在用水效益標籤上展示的標誌 Symbolic Presentation on the Water Effeciency Label	:	۵	滴水點 Water droplet(s)
用水效益级別 Water Efficiency Grade	:	1	
耗水量 Water Consumption	:	8.4	公升/分鐘 litres/minute

簽發日期: Date of Issue:

8 September 2010



水務署 Water Supplies Department



水務署署長(錢柱森代行) for Director of Water Supplies

SMARTCONTROL THERMOSTAT RANGE AT A GLANCE

MIXERS RANGE AT A GLANCE

CUBE





29 123 000 Grohtherm SmartControl, Grohtherm SmartControl, single

29 124 000 double



29 125 000 Grohtherm SmartControl, double, integrated handshower union

CUBE ACRYLIC GLASS





29 153 LSO Grohtherm SmartControl, Grohtherm SmartControl, single

29 156 LSO double



29 126 000 Grohtherm SmartControl, Grohtherm SmartControl, triple

29 127 000

triple valve

()





29 118 000 single



29 119 000 double



29 121 000 Grohtherm SmartControl, Grohtherm SmartControl, triple

29 122 000 triple valve



29 120 000 Grohtherm SmartControl, Grohtherm SmartControl, Grohtherm SmartControl, double, integrated handshower union



29 157 LSO triple

29 158 LSO Grohtherm SmartControl, Grohtherm SmartControl, triple valve

ROUND ACRYLIC GLASS



29 150 LSO single

29 151 LSO Grohtherm SmartControl, Grohtherm SmartControl, double



29 904 LSO triple



29 152 LSO Grohtherm SmartControl, Grohtherm SmartControl, triple valve

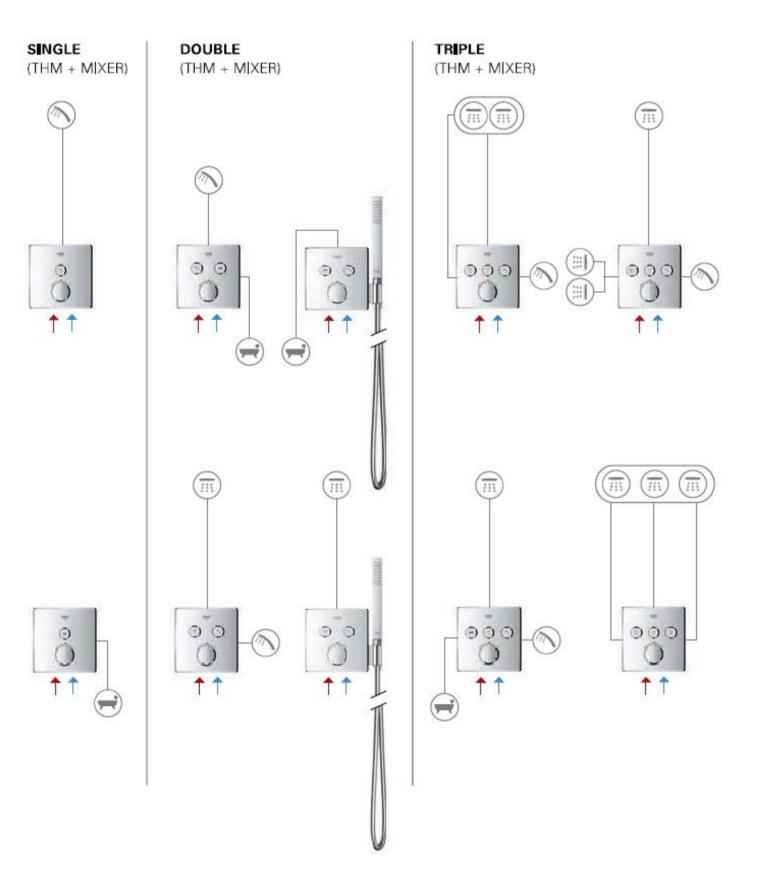








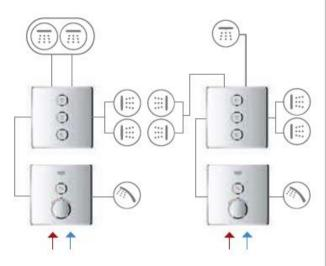
CONFIGURATIONS



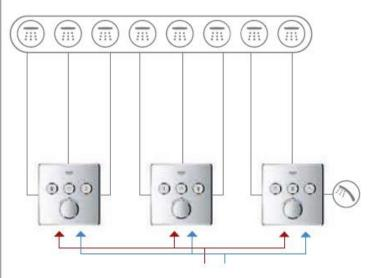
CONFIGURATIONS

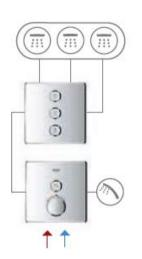
COMBINATION

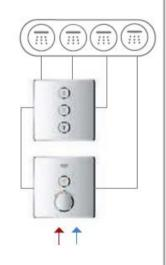
(THM)



COMBINATION WITH AQUASYMPHONY







TEMPERATURE ZONE 1

1, WATERFALL	Ī
2, RAIN	
3, BOKOMA	(III)

TEMPERATURE ZONE 2

1, PURE	\bigcirc
2. RAIN	
3. WATERFALL	

TEMPERATURE ZONE 3

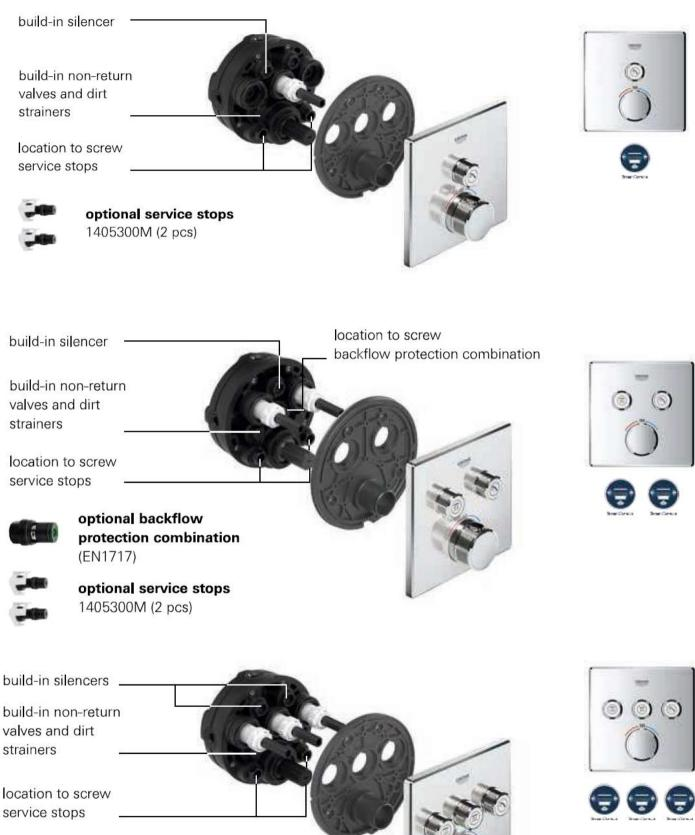
- 1. DRIZZLE
- 2, AQUA CURTAIN 🛛 🔳
- 3, HANDSHOWER 🔊

ACCESSORIES

We gave the GROHE Rapido SmartBox its name for a reason: it is full of clever innovations and able to adapt to every one of your projects. Combine it with any GROHE SmartControl Concealed trim set for a doubly smart solution. Find out more about the many clever details of this rough-in and how to combine it with the range of add-ons.



TRIM-SET SHIPMENT





optional service stops 1405300M (2 pcs)





THE ROUGH-IN: MORE ADVANTAGES – NO HASSLE



THE MORE YOU KNOW, THE MORE YOU'LL LOVE IT.

The GROHE Rapido SmartBox has a multitude of well thought through features. If you take a little time to become acquainted with them, you'll quickly realise how the GROHE Rapido SmartBox will enable you to work more efficiently and effectively.

